horizon

DUPLEX & TOWNHOUSE SERIES



The Best in Duplex and Townhouse Living

Duplex

Carlton

Stockdale

Carroll Ventura McHenry Landon Knoll Ridge Fairfax 11

13

15

Townhouse

owninouse		LXCELLIOIT
annondale	17	construction and custor of duplex within state edge on d
unmore	19	
reston	21	
olbrook	23	

Excel Homes is redefining the home-building experience with enhanced on methods and quality controls that allow you to maximize value mer satisfaction. All of our modular homes, including this new series and townhouse units, are constructed away from the elements te-of-the-art production facilities, giving you greater capacity and the delivery time.

Keeping your commitments means eliminating delays at the job site caused by weather, sub contractors and other unforeseen factors. That's why partnering with Excel Homes, the east coast's largest modular home builder, makes sense when your reputation is on the line.

At Excel Homes, we buy more raw materials and our construction methods create less waste giving even small builders the cost efficiencies of larger ones. And all of our modular units are built by craftspeople who are experts in their trades, freeing you from monitoring the daily work.

Our latest series of duplex and townhouse models offers the same exceptional design and customization that you've come to expect from one of the most recognized luxury builders. Excel Homes is synonymous with the options and quality that will enable you to build more and worry less.





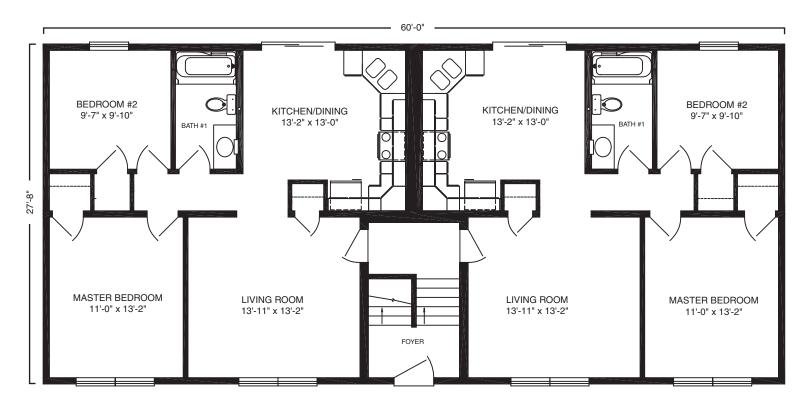








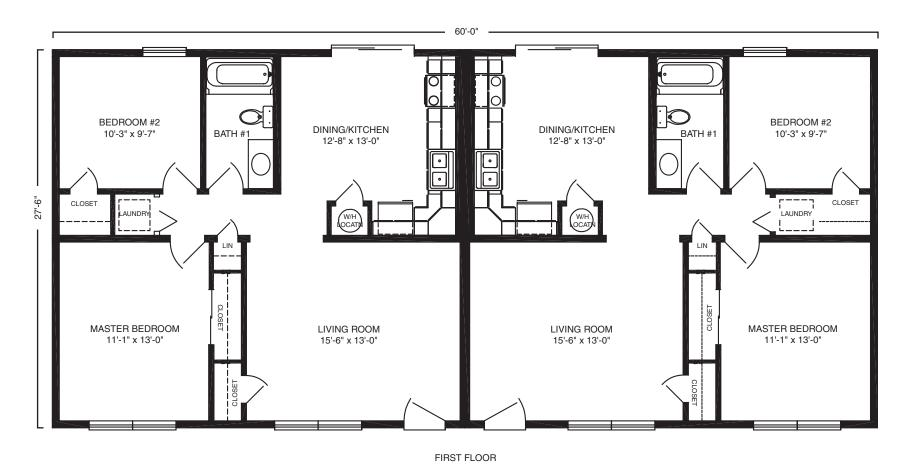
Carro 760 sf Duplex



FIRST FLOOR

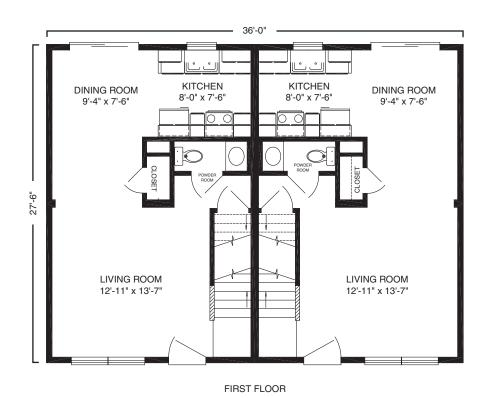


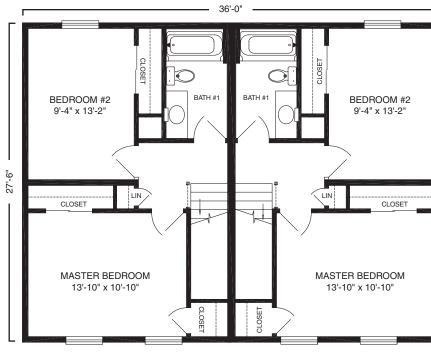
Ventura 816 sf Duplex





McHenry 972 sf Duplex

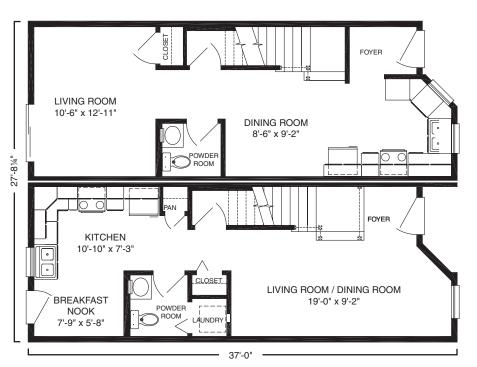


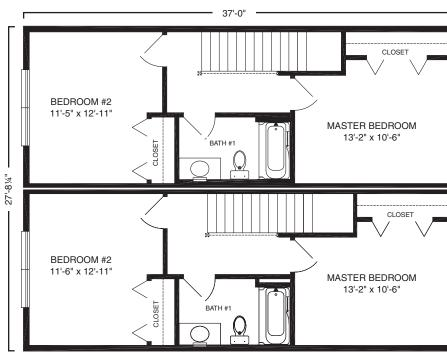


SECOND FLOOR



Landon 976 sf Duplex

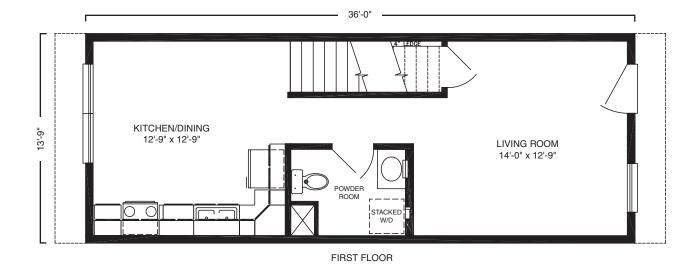


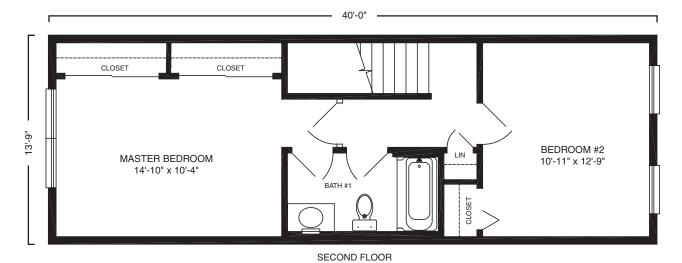


FIRST FLOOR SECOND FLOOR



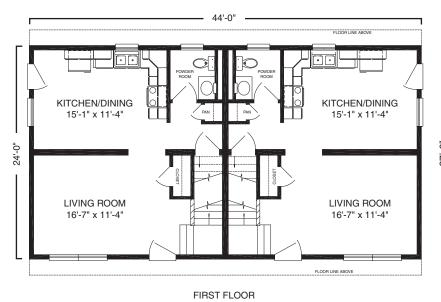
Knoll Ridge 1045 sf

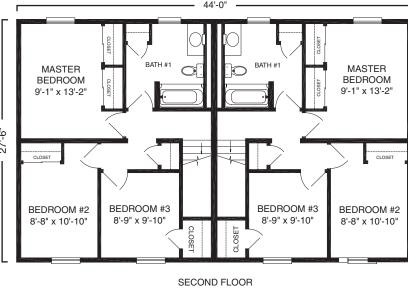






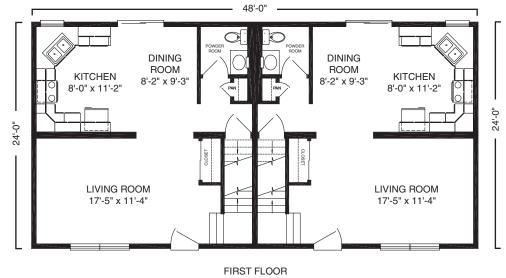
Fairfax 1116 sf Duplex

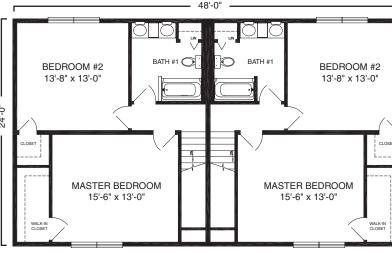






Carlton 1138 sf Duplex

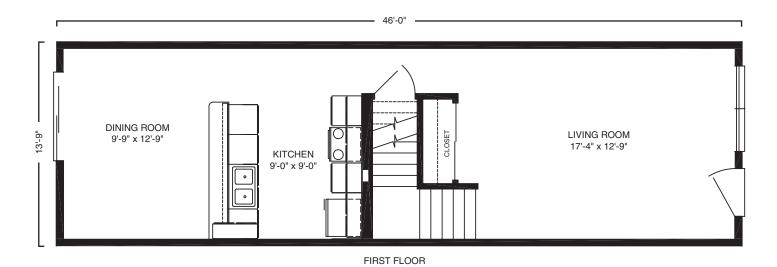


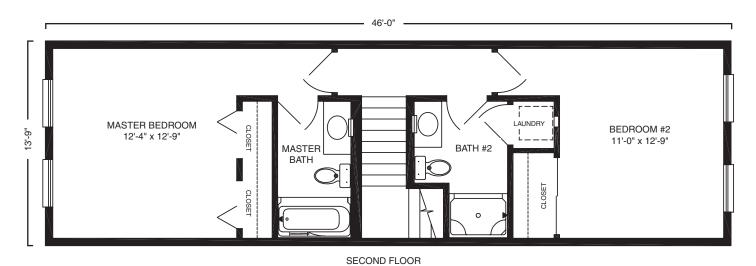


SECOND FLOOR



Stockdae 1265 sf Duplex

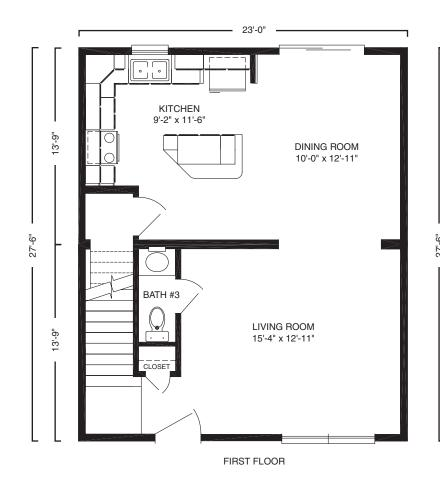


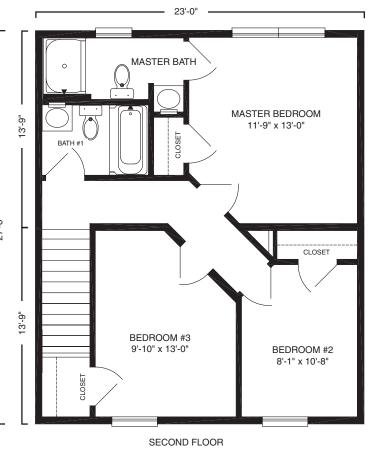




Cannondale 1265 sf

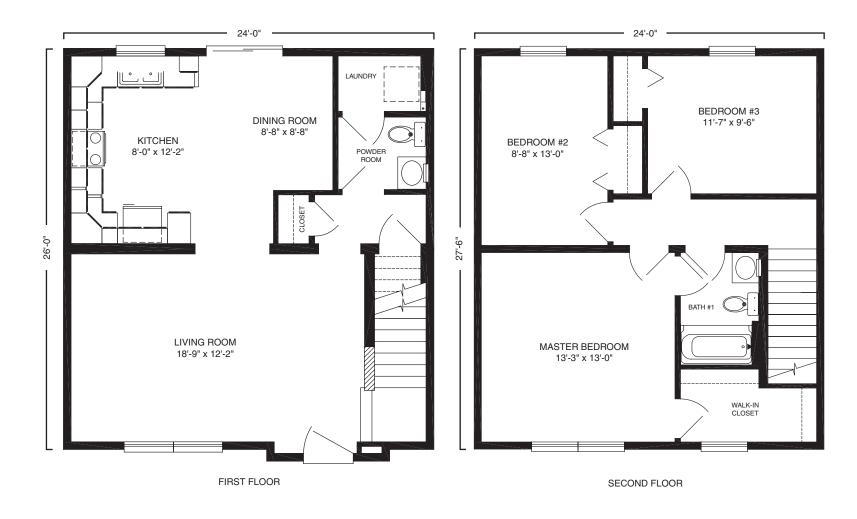
Townhouse







Dunmore 1284 sf Townhouse

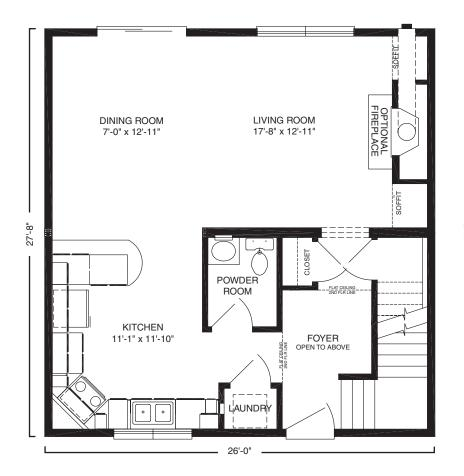


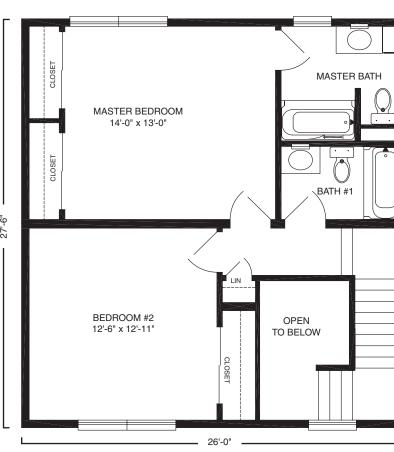


1430 sf

Holbrook

Townhouse





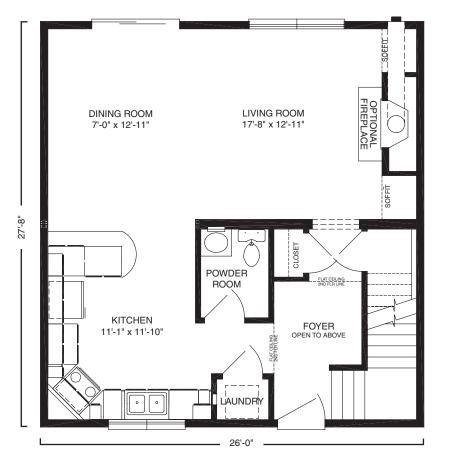
FIRST FLOOR SECOND FLOOR



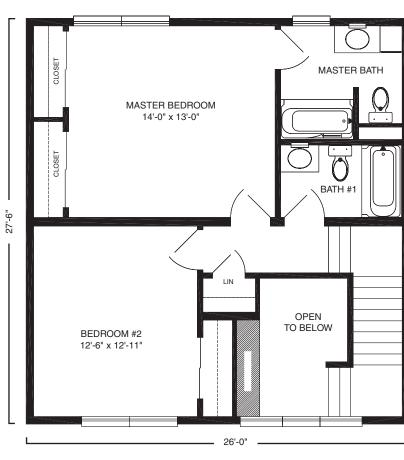
1430 sf

Preston

Townhouse



FIRST FLOOR



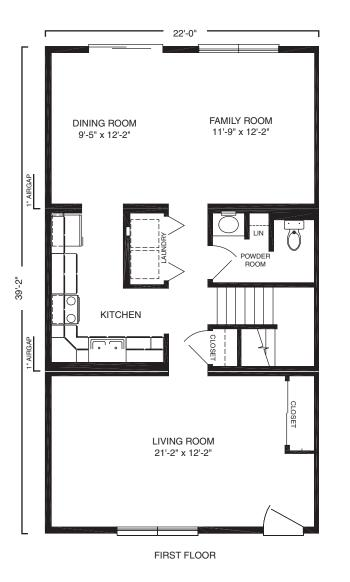


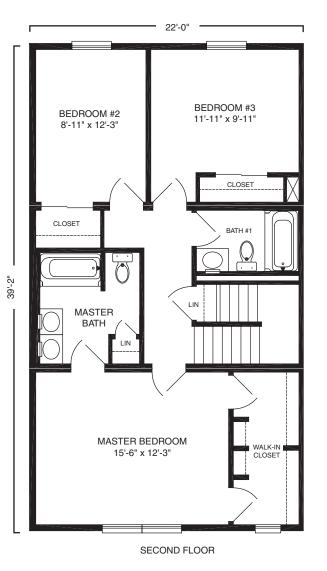


23 Horizon Duplex & Townhouse Series Excel Homes

Horizon Duplex & Townhouse Series Excel Homes 24

Amelia 1724 sf Townhouse







Building Excellence



To learn more about the Horizon Duplex & Townhouse Series listed within this brochure, please contact Excel Homes at http://www.excelhomes.com/.

Excel Homes LLC RR#2 Box 683 Liverpool, PA 17045 © 2006 Excel Homes LLC. All rights reserved.

Artist renderings, layout, and the features contained within this brochure are merely for illustrative purposes and may not, as such, reflect the actual layout and features in any given floor plan. All dimensions and square footage references are approximate. Plans, materials, and specifications are subject to architectural, structural, and other revisions.

